



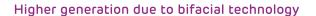
ELAN SHINE Series

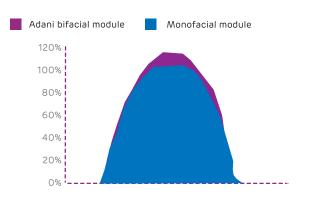
Bifacial PV Modules MBB P-Type PERC Half-cut

ASB-M10-144-AAA (AAA=520-545) | 144 Cells |520-545 Wp

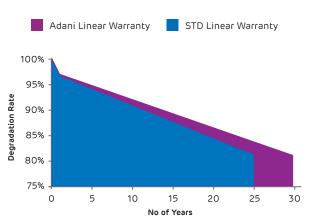
Highlights

MBB cell technology - excellent anti-microcracking performance with more balanced interior stress: grid pattern current path, lower cost
Up to 600 Wp at 15% bifaciality Gain** Up to 70 ± 5 % bifaciality Factor
Longer Product life and performance -0.45 year over year degradation with 30 years warranty on power
Least Degradation for LID e, LeTID
Modules Made with Ga doped wafer, Smart soldering, 10BB
Excellent PID Resistance





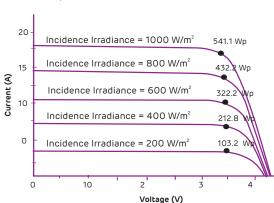
Warranty based on Power



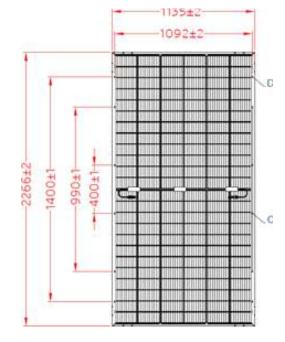
Technical Data

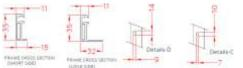
ASB-M10-144-AAA

Cell temp: 25°C



Dimensions in mm





Warranty and certifications

Product warranty** 12 years of product warranty

Performance guarantee**

Power degradation <2.0 % in first year <0.55 % / year in 2-30 years

Approvals and certificates* : IEC 61215 Ed2, IEC 61730, IEC 61701, UL 1703, MCS, JET, CEC, CEC-Aus, IEC 62716, IEC 62782, IEC 60068-2-68, IEC 61853, BIS

*All certifications are under process





adani

Solar

Electrical data – All data measured to STC*

Electrical Specification	Only front (STC)					
Peak power, (0 ~+ 4.99 Wp) Pmax(Wp)	520	525	530	535	540	545
Maximum voltage, Vmpp (V)	41.19	41.34	41.49	41.64	41.80	41.94
Maximum current, Impp (A)	12.65	12.73	12.79	12.86	12.93	13.01
Open circuit voltage, Voc (V)	48.18	48.36	48.57	48.72	48.92	49.07
Short circuit current, Isc (A)	13.54	13.62	13.70	13.74	13.84	13.92
Module efficiency (%)	20.22	20.41	20.61	20.80	21.00	21.19

*STC: Irradiance 1000 W/m², cell temperature 25°C, ir mass AM1.5 according to EN 60904-3. Average efficiency reduction of 4.5 % at 200 W/m² according to EN 60904-1. Except Pmpp, all other parameters have a tolerance of +/-3 %, measurement uncertainty <3 %

Electrical Characteristics with different rear side power gain (Reference 525 Wp Front)

Electrical Specification		Pmax gain f	from rear sid	e*
Bifaciality Gain	10%	15%	20%	25%
Peak power, (0 ~+ 4.99 Wp) Pmax(Wp)	575	600	630	650
Maximum voltage, Vmpp (V)	41.35	41.35	41.36	41.36
Maximum current, Impp (A)	13.89	14.50	15.25	15.75
Open circuit voltage, Voc (V)	48.36	48.36	48.36	48.36
Short circuit current, Isc (A)	15.01	15.66	16.47	17.01
Module efficiency (%)	22.36	23.33	24.50	25.27
* Power gain from rear side depends upon the groups	i reflectance (A	Albedo) & Bifa	ciality factor	

* Power gain from rear side depends upon the ground reflectance (Albedo) & Bifaciality factor.

Temperature co-efficients (Tc) and permissible operating conditions

-0.29% /°C		
0.045 % /°C		
-0.35 % /°C		
1500 V (IEC & UL)		
44°C ± 2°C		
-40°C to + 85°C		

Mechanical data

Length	2266 mm
Width	1135 mm
Height	35 mm
Weight	33.5 kg
Junction box	IP68; Junction box, MC4 compatible
Cable and connectors	300 mm length cable, MC4 & Amphenol compatible connectors
Application class	Class A (Safety class II)
Superstrate	2.0mm High Transmission ARC, Heat Strengthened Glass
Cells	144 Half-cut mono-crystalline P-type PERC bifacial solar cells; MBB bus bars
Encapsulation	High volume resistivity and low MVTR
Substrate	Semi Tempered Glass-2.0 mm
Frame	Anodized Frame
Mechanical load test as per IEC & UL	5400 Pa-front; 2400 Pa-back*
Maximum series fuse rating	25 A

Packaging Configuration

Container	40'HC

Pallets / Container 19

Pieces / Container 589

Note:

- The specifications included in this datasheet are subject to change without notice.
- The electrical data given here is for reference purpose only.

Please confirm your exact requirements with the sales representative while placing your order.

** Warranty:

Please read Adani solar warranty documents thoroughly.

*Caution:

Please read safety and installation instructions before using the product.

Authorized distributor: Loop Solar | P: +91-9971136369 | E: info@loopsolar.com | W: www.loopsolar.com